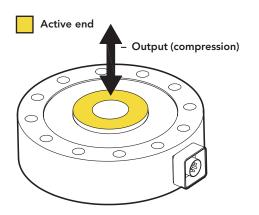




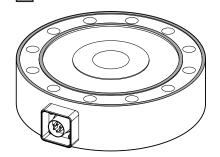
FEATURES

- Low profile design
- For use in compression
- Fatigue rated
- Highly resistant to off-axis loading



SPECIFICATIONS	
PERFORMANCE	
Nonlinearity	±0.1% of RO
Hysteresis	±0.2% of RO
Nonrepeatability	±0.02% of RO
ELECTRICAL	
Rated Output (RO)	2 mV/V nom
Excitation (VDC or VAC)	20 max
Bridge Resistance	350 Ohm nom
Insulation Resistance	≥500 MOhm @ 50 VDC
Connection	6 Pin BENDIX Receptacle (PT02E-10-6P)
Connector Code	CC1 Standard/CC1T
MECHANICAL	
Weight (approximate)	9 lb [4.1 kg]
Safe Overload	300% of RO
Material	17-4 PH stainless-steel
IP Rating	IP65
TEMPERATURE	
Operating Temperature	-60 to 200°F [-50 to 93°C]
Compensated Temperature	60 to 160°F [15 to 72°C]
Temperature Shift Zero	±0.001% of RO/°F [0.0018% of RO/°C]
Temperature Shift Span	$\pm 0.002\%$ of Load/°F [0.0036% of Load/°C]
CALIBRATION	
Calibration Test Excitation	10 VDC
Calibration (standard)	5-pt compression
Shunt Calibration Value	60.4 kOhm







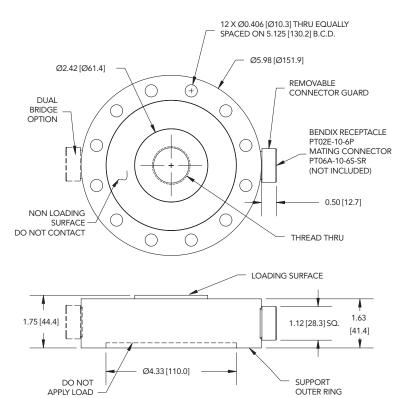






Model LCF501 2

DIMENSIONS inches [mm]



CAPACITIES						
ITEM #	lb	N	Thread	Deflection (in)	Natural Frequency (Hz)	
FSH02976	12500	55600	1 1/4-12	0.001	7100	
FSH02978	12500		M33 X 2			
FSH02975	25000	111200	1 1/4-12	0.0015	8200	
FSH02977			M33 X 2			

BENDIX 6-PIN (CC1/CC1T)					
PIN	COLOR	DESCRIPTION	TEDS DESCRIPTION		
Α	Red	+ Excitation	+ Excitation		
В	Black	– Excitation	– Excitation		
С	Green	+ Signal	+ Signal		
D	White	– Signal	– Signal		
E	Orange	+ Sense	TEDS Data		
F	Blue	– Sense	TEDS GND		



Sensor Receptacle View

Drawing Number: FI1178-C

DO NOT APPLY LOAD ON COVER

FUTEK reserves the right to modify its design and specifications without notice. Please visit www.futek.com/salesterms for complete terms and conditions.

10 Thomas, Irvine, CA 92618 USA

Tel: (949) 465-0900 Fax: (949) 465-0905









