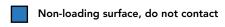




FEATURES

- Low profile
- For use in compression
- Utilizes metal foil strain gauge technology



Active End

Fixed End







SPECIFICATIONS		
PERFORMANCE		
Nonlinearity	±1% of RO	
Hysteresis	±1% of RO	
Nonrepeatability	±0.1% of RO	
ELECTRICAL		
Rated Output (RO)	1.5 mV/V nom	
Excitation (VDC or VAC)	15 max	
Bridge Resistance	1000 Ohm nom	
Insulation Resistance	≥500 MOhm @ 50 VDC	
Connection	#34 AWG, 4 conductor, braided shielded cable 10-ft [3 m] long	
Wiring/Connector Code	WC1	
MECHANICAL		
Weight (approximate)	1 oz [28 g]	
Safe Overload	150% of RO	
Deflection	See chart on next page	
Material	17-4 PH stainless-steel	
IP Rating	IP64	
TEMPERATURE		
Operating Temperature	-60 to 200°F (-50 to 93°C)	
Compensated Temperature	60 to 160°F (15 to 72°C)	
Temperature Shift Zero	±0.02% of RO/°F (±0.036% of RO/°C)	
Temperature Shift Span	±0.02% of Load/°F (±0.036% of Load/°C)	
CALIBRATION		
Calibration Test Excitation	10 VDC	
Calibration (standard)	5-pt Compression	
Shunt Calibration Value	200 kOhm	





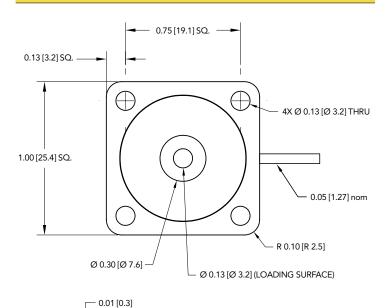




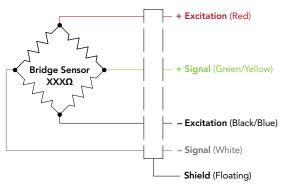
Model LLB390

DIMENSIONS inches [mm]

0.10 [2.5]



WIRING CODE (WC1 WITH SHIELD)			
RED	+ EXCITATION		
BLACK	– EXCITATION		
GREEN	+ SIGNAL		
WHITE	– SIGNAL		
SHIELD	FLOATING		



CAPACITIES				
ITEM #	lb	N	FZ Deflection (in)	Natural Frequency (Hz)
FSH03419	1	4.5	0.0014	2200

Drawing Number: FI1123-D

FUTEK reserves the right to modify its design and specifications without notice. Please visit http://www.futek.com/salesterms for complete terms and conditions.

10 Thomas, Irvine, CA 92618 USA

Tel: (949) 465-0900 Fax: (949) 465-0905









