

Model Number
4705M5

PERFORMANCE SPECIFICATION

PS4705M5

CHARGE AMPLIFIER, IN-LINE

REV A. ECN 12922, 08/23/16



- FAST TURN ON TIME
- MINIATURE PACKAGE

		ENGLISH		SI	
PHYSICAL					
Weight, Max		1.2	OZ	33	grams
Connector	Input	10-32 Jack		10-32 Jack	
	Sig/Pwr	BNC Jack		BNC Jack	
Housing	Material	300 Series S.S.		300 Series S.S.	
	Isolation	Case Grounded		Case Grounded	
PERFORMANCE					
Sensitivity, ±10%		1.0	mV/pC	1.0	mV/pC
Input Range, ±5V out		±5000	pC	±5000	рC
Low Frequency Response, - 3dB / -5%		0.32 / 0.96	Hz	0.32 / 0.96	Hz
High Frequency Response		[2]	Hz	[2]	Hz
Feedback Capacitor		1000	pF	1000	pF
Thermal Coefficient of Sensitivity, Max.		0.02	%/°F	0.04	%/°C
Minimum Source Resistance		2	ΜΩ	2	ΜΩ
ELECTRICAL					
Supply Current Range [1]		2 to 20	mA	2 to 20	mA
Compliance Voltage Range		+18 to +30	VDC	+18 to +30	VDC
Output Impedance, Typ.		100	Ω	100	Ω
Output Bias Voltage		11	VDC	11	VDC
Discharge Time Constant		0.5	sec	0.5	sec
ENVIRONMENTAL					
Shock Max.		2000	g pk	19620	m/s ²
Vibration Max.		300	g pk	2943	m/s ²
Operating Temperature		-50 to +185	°F	-46 to +85	°C
Seal		Ероху		Ероху	
1					

|--|

Model	Sensitivity (mV/pC)	Range (pC)	Insulation Resistance (Ω)	Feedback Capacitor (pF)					

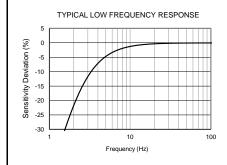
Refer to the performance specifications of the products in this family for detailed description

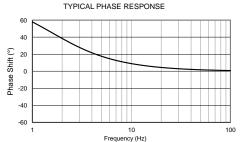
Supplied Accessories:

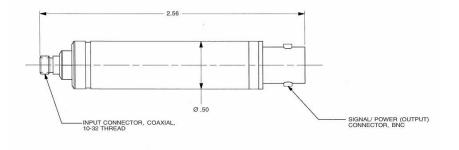
1) Accredited calibration certificate (ISO 17025)

Notes

- [1] Do not apply power to this device without current limiting, 20 mA MAX. To do so will destroy the integral IC amplifier.
- [2] High frequency response depends upon drive current and cable length, since there is no filtering.







Units on the line drawing are in inches, units in brackets are in millimeters. Refer to 127-4705M4 for more information.

